DEX Corner Table

152

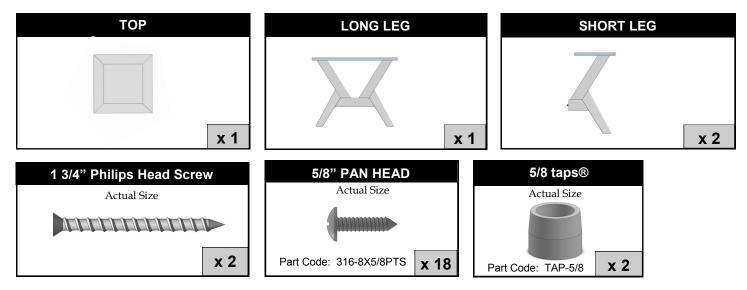


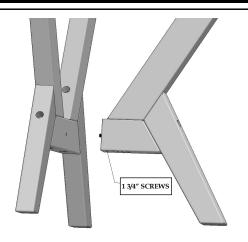


ASSEMBLY INSTRUCTIONS

PLEASE READ INSTRUCTIONS COMPLETELY BEFORE BEGINNING. Carefully remove contents from box. Make sure that all parts and hardware are included using the Parts List below.

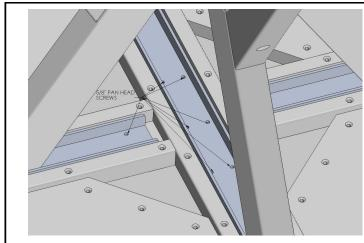
Tools Required: 4mm Allen Wrench (included); #2 Phillips Head Screwdriver; (Recommended: Rubber Mallet; Power Drill)





Screw Short Legs into Long Leg and secure from underneath using (2) 1 3/4'' Philips head screws.

ATTACH LEG ASSEMBLY TO TOP



3

Attach Leg Assembly to Top using (18) 5/8" Pan Head Screws.